

New LCD display 2019

DIP switch on pcb to select:
Relative Humidity,
Absolute Humidity,
Dew Point or
Enthalpy

Features

- · Humidity and Temperature outputs in same unit
- · Humidity output 0-10 Vdc or 4-20 mA
- Temperature output 0-10 Vdc or 4-20 mA
- Passive temperature sensing element
 PT1000, PT100, NTC 10K, NTC 20K, NTC 1.8K, NI1000 etc as option
- · With or without LCD display
- · Humidity accuracy ± 2% at 20 to 80% rH
- Temperature accuracy ± 0,3K
- · On request potentiometer

Ordering

Type no.	Humidity Output	Temperature Output	LCD Display	Passive Temp. Output
RHT 010 010	0-10 Vdc	0-10 Vdc	No	No
RHT 010 010 D	0-10 Vdc	0-10 Vdc	Yes	No
RHT 420 420	4-20 mA	4-20 mA	No	No
RHT 420 420 D	4-20 mA	4-20 mA	Yes	No
RHT 010 010 XX	(X 0-10 Vdc	xxx (see below) No	Yes
RHT 010 010 XX	(X D 0-10 Vdc	xxx (see below) Yes	Yes
RHT 420 420 XX	(X 4-20 mA	xxx (see below)	No	Yes
RHT 420 420 XX	(X D 4-20 mA	xxx (see below) Yes	Yes

XXX = Passive temperature sensing element PT100, PT100 1/3 DIN, PT1000, PT1000 1/3 DIN, NI1000, NI1000/TK5000, NTC 1.8K, NTC 5K, NTC 10K, NTC 20K, KTY81-210

Example:

Humidity output 0-10 Vdc, Temperature Output 0-10 Vdc, PT1000 passive temperature sensing element and Display,

type is: RHT 010 010 PT1000 D



Technical data

Humidity output: 0-10 Vdc or 4-20 mA (3-wire)

Temperature output for active versions: 0-10 Vdc or 4-20 mA (3-wire)

Passive temperature sensing element PT1000, PT100, NTC 10K, NTC 20K NTC 1.8K, NI1000 etc. (option)

Power supply with 0-10 Vdc output: 12-24 Vac or 16-36 Vdc

Power supply with 4-20 mA output: 16-36 Vdc

Sensor element (humidity): Capacitive sensor

Sensor element (temperature): Capacitive sensor

Humidity measuring range: 0 to 100% rH

Humidity accuracy ± 2% at 20 to 80% rH

Temperature accuracy: $\pm 0.3K (+5^{\circ}C \text{ to } 60^{\circ}C) + 1.5\% \text{ f.s}$

Analogue output load 0-10 Vdc: 10 to100 kOhm

Analogue output load 4-20 mA: 50 to 500 kOhm

Operating temperature: 0°C to +50°C

Operating range: 0 to 98% rH

Connection: Screw clamps 1,5 mm²

Casing: Material ABS, Colour RAL 9010

Dimensions Housing (L x W x H): 87,5 x 87,5 x 30 mm

Protection class: IP30

Relative humidity measuring range: see configuration page 4

Absolut humidity measuring range: see configuration page 4

Dew point measuring range : see configuration page 4

Enthalpy: see configuration page 4

Standards:

Directive: 20014/108/EG
DIN EN 61326-2-1:2013

Ventilation Control Products Sweden AB - Phone: +46-31-811666 - E-mail: info@vcp.se - Web: www.vcp.se



Description

The RHT is room humidity and temperature transmitter measures the humidity and temperature of air.

The room humidity and temperature transmitter RHT converts the measurements humidity and temperature into standard signals of 0-10 Vdc or 4-20 mA.

Passive temperature sensor PT1000, PT100, NTC 10K, NTC 20K, NTC 1.8K, NI1000 as option

The RHT room humidity and temperature transmitter can be ordered with or without display.

The built-in display on room humidity and temperature transmitter RHT show actual humidity and actual temperature.

The RHT room humidity and temperature transmitters are applied in non-aggressive dust-free ambiences in refrigeration, air conditioning, ventilation and clean room technology, in interior rooms such as residential rooms, offices, hotels, technical rooms, meeting rooms and convention centres.

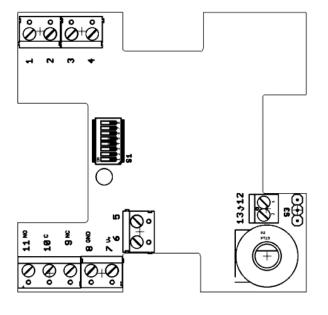
Ventilation Control Products Sweden AB - Phone: +46-31-811666 - E-mail: info@vcp.se - Web: www.vcp.se



Configuration

	Range	1	2		Range	3	4	5	6	7	8
	0°C +50°C	OFF	OFF			Relative	humidity				
	0°C +100°C	ON	OFF		0 % 100%	OFF	OFF	OFF	OFF	N/A	N/A
	-20°C +80°C	OFF	ON			Absolu	te humidity				
w	-30°C +70°C	ON	ON		0 g/m³ 30g/m³	ON	OFF	OFF	OFF	N/A	N/A
ge				S	0 g/m³ 50g/m³	ON	ON	OFF	OFF	N/A	N/A
ra				Ranges	0 g/m³ 80g/m³	ON	ON	ON	OFF	N/A	N/A
ė į	0 g/m³ 50g/m³ ON ON OFF OFF 0 g/m³ 80g/m³ ON ON ON OFF Mix ratio 0 g/kg 30g/kg OFF OFF ON ON 0 g/kg 50g/kg OFF OFF ON ON										
ratu				if	0 g/kg 30g/kg	OFF	OFF	OFF	ON	N/A	N/A
be				Humidity	0 g/kg 50g/kg	OFF	OFF	ON	ON	N/A	N/A
e				Hu	0 g/kg 80g/kg	OFF	ON	ON	ON	N/A	N/A
-					Dew poin	t					
					0°C +50°C	OFF	ON	ON	OFF	N/A	N/A
					-50°C +100°C	ON	OFF	OFF	ON	N/A	N/A
					-20°C +80°C	OFF	ON	OFF	ON	N/A	N/A
					Enthalpy	1					
					0 kj/kg 85kj/kg	ON	ON	ON	ON	N/A	N/A

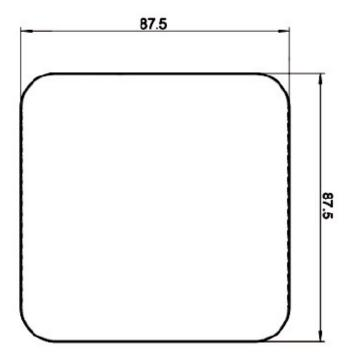
Electrical connection

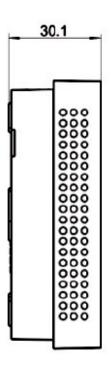



	Pin	(010 V)	(420 mA)				
	1	temp	-				
	2	r.h.	-				
u	3	poti act (opt)	temp				
ctic	4	•	r.h.				
Electrical connenction	5	poti pas. (opt)					
nu	6	poti pa	s. (opt)				
8	7	V	+				
cal	8	GN	ND				
stri	9	relay N	IC (opt)				
) 	10	relay (C (opt)				
Ш	11	relay NO (opt)					
	12 sensor °C pas. (opt)						
	13	sensor °C pas. (opt)					
	R1	temp. adjustment					
	S3	polari	ty R3				



Dimensions







The convection must be aligned at the bottom to ensure a flow of air up

The sensor should always be mounted on the opposite wall of the radiator.

Ideal mounting height of 1.5 m above the floor.



Important



In-phase connection is necessary for parallel operation with 24 VAC in order to avoid short circuits.

The devices are built for safety extra-low voltage operation. The technical data from the data sheet apply when connecting the devices.

These instruments must be installed by authorised specialists only! Devices shall only be used for their intended purpose. The customer has to ensure adherence to the building and safety regulations and has to avoid all dangers of any kind.

We reserve the right to make changes in our products without any notice which may effect the accuracy of the information contained in this leaflet.