

# **Remote Monitoring for Business**



# **Wireless Water Rope Sensors**

#### **General Description**

The ALTA Wireless Water Rope Sensor detects the presence of water anywhere along the surface of the rope element. This water detection sensor comes with 10 feet of a sensing lead or detection rope. Additional 10-ft sections are available and can be connected up to 100 feet.

- 10-ft lead and 10-ft water detection rope
- Immediately detects water anywhere along the rope
- · Expandable up to 100 feet of detection rope

#### **Principle of Operation**

The ALTA Wireless Water Rope Sensor detects conductive liquids anywhere along the length of the detection rope by using two wires covered with conducting polymer. When water or conductive liquid contacts the rope, the sensor will immediately turn on the RF radio. Then, the sensor transmits the data to the wireless gateway and the iMonnit Online Sensor Monitoring and Notification System, allowing you to immediately receive an alert by SMS text, email, or voice call. The sensor rope quickly dries so it can reset. You can expand the detection rope up to 100 feet by simply connecting additional 10-foot sections.

## **Example Applications**

- · Freezers and coolers
- · Data center and server room water monitoring
- · Document retention center monitoring
- Basement water monitoring
- · HVAC system operation and testing
- · Plumbing leak detection along pipes and walls
- Environmental monitoring
- Smart machines and smart structures
- · Water heater and boiler room monitoring
- Boat bilge monitoring
- · Storage monitoring
- · Additional applications

#### **Features of Monnit ALTA Sensors**

- Wireless range of 1,200+ feet through 12+ walls<sup>1</sup>
- Frequency-Hopping Spread Spectrum (FHSS)
- · Best-in-class interference immunity
- Best-in-class power management for longer battery life<sup>2</sup>
- Encrypt-RF® Security (Diffie-Hellman Key Exchange + AES-128 CBC for sensor data messages)
- Data logs 2000 to 4000 readings if the gateway connection is lost (non-volatile flash, persists through the power cycle:
  - 10-minute heartbeats = ~ 22 days
  - 2-hour heartbeats = ~ 266 days
- Over-the-air updates (future-proof)
- Free iMonnit Basic Online Wireless Sensor Monitoring and Notification System to configure sensors, view data, and set alerts to be sent via SMS text and email
  - <sup>1</sup> Actual range may vary depending on the environment.
  - <sup>2</sup> Battery life is determined by the sensor reporting frequency and other variables. Other power options are also available.

## **Wireless Range Comparison**

**Monnit ALTA** 





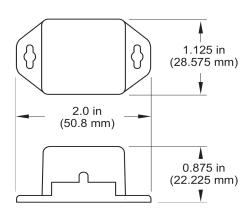




Wif



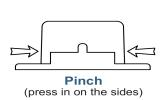


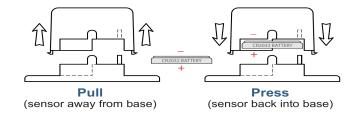


ALTA Commercial Coin Cell Wireless Water Rope Sensor   Technical Specifications				
Supply voltage	2.0-3.8 VDC <sup>1</sup>			
Current consumption	0.2 μA (sleep mode), 0.7 μA (RTC sleep), 570 μA (MCU idle), 2.5 mA (MCU active), 5.5 mA (radio RX mode), 22.6 mA (radio TX mode)			
Operating temperature range (board circuitry and coin cell)	-7°C to +60°C (20°F to +140°F) <sup>2</sup>			
Optimal battery temperature range (coin cell)	+10°C to +50°C (+50°F to +122°F)			
Water rope material	PE + alloy lead			
Water rope maximum exposed temperature	75°C (167°F)			
Water rope weight	30g/meter			
Water rope pull force limit	60kg			
Water rope core resistance	3ohm/100 meters			
Water rope cable diameter	5.5mm			
Water rope cable length	10 ft (120 in) included (expandable to 100 ft)			
Water rope fire resistance	Second pressure plenum cable			
Integrated memory	Up to 3200 sensor messages			
Wireless range	1,200+ ft non-line-of-sight			
Security	Encrypt-RF® (256-bit key exchange and AES-128 CTR)			
Sensor Weight	0.7 ounces			
Certifications FC Industry Canada	900 MHz product; FCC ID: ZTL-G2SC1 and IC: 9794A-G2SC1. 868 and 433 MHz product tested and found to comply with: EN 300 220-2 V3.1.1 (2017-02), EN 300 220-2 V3.1.1 (2017-02), and EN 60950			

<sup>&</sup>lt;sup>1</sup> Hardware cannot withstand negative voltage. Please take care when connecting a power device.

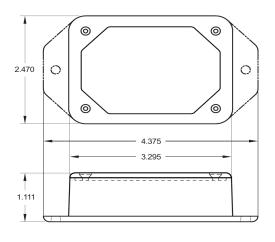
## **PinchPower™ Enclosures**

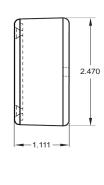




<sup>&</sup>lt;sup>2</sup> At temperatures above 100°C, it is possible for the board circuitry to lose programmed memory.







ALTA Commercial AA Wireless Water Rope Sensor   Technical Specifications				
Supply voltage	2.0–3.8 VDC (3.0–3.8 VDC using power supply) <sup>1</sup>			
Current consumption	0.2 μA (sleep mode), 0.7 μA (RTC sleep), 570 μA (MCU idle), 2.5 mA (MCU active), 5.5 mA (radio RX mode), 22.6 mA (radio TX mode)			
Operating temperature range (board circuitry and batteries)	-18°C to 55°C (0°F to 130°F) using alkaline -40°C to 85°C (-40°F to 185°F) using lithium <sup>2</sup>			
Optimal battery temperature range (AA)	+10°C to +50°C (+50°F to +122°F)			
Water rope material	PE + alloy lead			
Water rope maximum exposed temperature	75°C (167°F)			
Water rope weight	30g/meter			
Water rope pull force limit	60kg			
Water rope core resistance	3ohm/100 meters			
Water rope cable diameter	5.5mm			
Water rope cable length	10 ft (120 in) included (expandable to 100 ft)			
Water rope fire resistance	Second pressure plenum cable			
Integrated memory	Up to 3200 sensor messages			
Wireless range	1,200+ ft non-line-of-sight			
Security	Encrypt-RF® (256-bit key exchange and AES-128 CTR)			
Weight	3.7 ounces			
Certifications FC Industry Canada	900 MHz product; FCC ID: ZTL-G2SC1 and IC: 9794A-G2SC1. 868 and 433 MHz product tested and found to comply with: EN 300 220-2 V3.1.1 (2017-02), EN 300 220-2 V3.1.1 (2017-02), and EN 60950			

<sup>&</sup>lt;sup>1</sup> Hardware cannot withstand negative voltage. Please take care when connecting a power device.

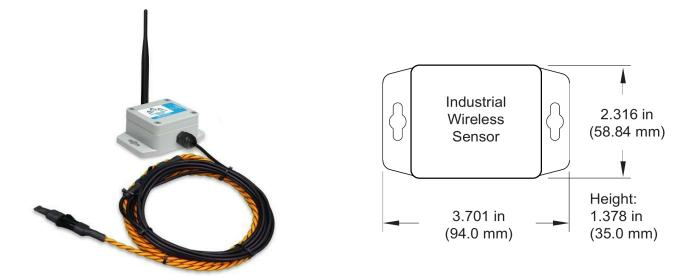
#### **Power Options**

Two replaceable 1.5 V AA-sized batteries (included with purchase) power the standard version of this sensor.

This sensor is also available with a line-power option. The line-powered version of this sensor has a barrel power connector, allowing it to be powered by a standard 3.0–3.6V power supply. The line-powered version also uses two standard 1.5V AA batteries as backup for uninterrupted operation in the event of line-power outage.

Power options must be selected at the time of purchase, as the internal hardware of the sensor must be changed to support the selected power requirements.

<sup>&</sup>lt;sup>2</sup> At temperatures above 100°C, it is possible for the board circuitry to lose programmed memory.



ALTA Industrial Wireless Water Rope Sensor   Technical Specifications				
Supply voltage		2.0–3.8 VDC (3.0–3.8 VDC using power supply) <sup>1</sup>		
Current consumption		0.2 μA (sleep mode), 0.7 μA (RTC sleep), 570 μA (MCU idle), 2.5 mA (MCU active), 5.5 mA (radio RX mode), 22.6 mA (radio TX mode)		
Operating temperature range (board circuitry and battery)		-40°C to +85°C (-40°F to +185°F) <sup>2</sup>		
Included battery	Max temperature range	-40° to +85°C (-40° to +185°F)		
	Capacity	1500 mAh		
	Solar panel	5VDC/30mA (53mm x 30mm)		
	Charging temperature range	0° to 45°C (32° to 113°F)		
Optional solar feature	Max temperature range	-20° to 60°C (-4° to 140°F)		
	Included rechargeable battery	600 mAh/>2000 charge cycles (80% of initial capacity)		
	Solar efficiency	Optimized for high and low-light operation <sup>3</sup>		
Water rope material		PE + alloy lead		
Water rope maximum exposed temperature		75°C (167°F)		
Water rope weight		30g/meter		
Water rope pull force limit		60kg		
Water rope core resistance		3ohm/100 meters		
Water rope cable diameter		5.5mm		
Water rope cable length		10 ft (120 in) included (expandable to 100 ft)		
Water rope fire resistance		Second pressure plenum cable		
Integrated memory		Up to 3200 sensor messages		
Wireless range		1,200+ ft non-line-of-sight		
Security		Encrypt-RF® (256-bit key exchange and AES-128 CTR)		
Weight		4.7 ounces		
Enclosure rating		NEMA 1, 2, 4, 4x, 12, and 13 rated, sealed, and weatherproof		
UL rating		UL Listed to UL508-4x specifications (File E194432)		
Certifications FC Industry Canada		900 MHz product; FCC ID: ZTL-G2SC1 and IC: 9794A-G2SC1. 868 and 433 MHz product tested and found to comply with: EN 300 220-2 V3.1.1 (2017-02), EN 300 220-2 V3.1.1 (2017-02), and EN 60950		

<sup>&</sup>lt;sup>1</sup> Hardware cannot withstand negative voltage. Please take care when connecting a power device.

<sup>&</sup>lt;sup>2</sup> At temperatures above 100°C, it is possible for the board circuitry to lose programmed memory.

<sup>&</sup>lt;sup>3</sup> Light present 25% of the day yields 125% of operating power to support 10-minute heartbeats.

#### **Commercial-Grade Sensors**

Monnit commercial-grade sensors are designed for applications in ordinary environments (normal room temperature, humidity, and atmospheric pressure). Do not use these sensors under the following conditions as these factors can deteriorate the product characteristics and cause failures and burnout.

- Corrosive gas or deoxidizing gas: chlorine gas, hydrogen sulfide gas, ammonia gas, sulfuric acid gas, nitric oxide gas, etc.
- · Volatile or flammable gas
- · Dusty conditions
- · Low-pressure or high-pressure environments
- · Wet or excessively humid locations
- · Places with salt water, oils, chemical liquids, or organic solvents
- · Where there are excessively strong vibrations
- · Other places where similar hazardous conditions exist

Use these products within the specified temperature range. Higher temperature may cause deterioration of the characteristics or the material quality.

## Industrial-Grade Sensors | Type 1, 2, 4, 4X, 12, and 13 NEMA-Rated Enclosure

Monnit's industrial sensors are enclosed in reliable, weatherproof NEMA-rated enclosures. Our NEMA-rated enclosures are constructed for both indoor or outdoor use and protect the sensor circuitry against the ingress of solid foreign objects like dust and the damaging effects of water.

- · Safe from falling dirt
- Protects against wind-blown dust
- Protects against rain, sleet, snow, splashing water, and hose-directed water
- · Increased level of corrosion resistance
- Will remain undamaged by ice formation on the enclosure



# Change Log

Date	Change	Reason	Modified By
4/12/21	Change Log Created	Manager Request	Dillon F