PyroCube Series

Infrared Temperature Sensors for Special Applications **ELECTRONICS LIMITED**





- High performance infrared temperature sensors
- Choice of specialised models for demanding applications
- Continuous LED sighting on all models shows position and size of measured spot while readings are being taken
- Current, voltage and alarm outputs
- Digital communications
- Optional touch-screen display with configuration and data logging





PYROCUBE SENSOR SPECIFICATIONS

PyroCube Type		S			F	G			
Application	Ge	eneral purpo	se	Fast re	sponse		Gla	ass	
		0.			1.				
Description		al-purpose file for measi		The PyroCube F			neasurement wave		ed accuracy
	S is suitable for measuring most non-reflective non-metals. Advantages over other gen- eral-purpose sensors are the			0.001 seconds.		when measuring glass surface temperature. G models are ideal for annealing, e.g. light bulb and fluorescent lamp manufacturing.			
						GH models are suitable for high-temperature glass melting,			
		D aiming lightime, and snot size.					-to-metal sealing.	imporature glass i	moung,
Temperature Range	0°C - 500°C			50°C - 500°C Measurements below 50°C are possible with reduced stability		100°C - 1200°C		100°C - 2400°C	
						Measurements below 100°C are possible with reduced stability possible with reduced stability			
Analogue output scale (adjustable via optional	4 mA		ory set: 1 = 0°C = 500°C		Factory set: 4 mA = 50°C 20 mA = 1200°C		Factory set: 4 mA = 50°C 20 mA = 2400°C		
touch screen module or RS232)									
Response Time (adjustable up to 5 s via averaging function)	10 ms		1	ms	50 ms 10 r		ms		
Accuracy of Measurement †	± 3°C or 1%, whichever is greater		± 3.5°C or 1%, whichever is greater		All models: ± 3°C or 1%, whichever is greater -GH models: ± 2% above 1200°C				
Repeatability †		± 0.5°C	± 0.5°C ± 1°C		± 1°C ± 0.2% + 2°C			6 + 2°C	
Temperature Resolution †	<0.5°C <		<0.	.7°C	0.5°C				
Spectral Response	2 - 7 μm			7 μm		5 µm		µm	
Model No. PCU-	S1.6	S1.6	S5.5	F3.5	F7.0	G7.0	G20.0	GH2.2	GH4.5
Focal Spot Diameter (mm)	1.6	3	5.5	3.5	7	7	20	2.2	4.5
Focal Distance (mm)	35	70	120	100	200	180	500	150	300
Maximum Measurement Distance (mm)	150	200	300	300	500	500	1000	300	500
Weight (without cable)			8	5g		8	5g	19	90g

PyroCube Type	Р	XS		М			
Application	Thin film plastics	Very small targets		Metals, low temperature			
	0:		1		0		0;
Description	Accurately measures the temperature of thin film plastics that cannot be measured with general-purpose sensors. Materials include polyolefins, polyamide, polyethylene, polypropylene, polystyrene, nylon, PVC, acrylic, polyurethane and polycarbonate.	Extremely small measured s Applications include measu component temperatures o plastic welding where the s	ring individual electronic n a circuit board, and	cool as	50°C, with	n a very fa	or measuring metals as ist response time of 0.001 neasured spot size
Temperature Range	120°C - 350°C Measurements below 120°C are possible with reduced stability	50°C - 500°C Measurements below 50°C are possible with reduced stability	100°C - 500°C Measurements below 100°C are possible with reduced stability	Mea	100°C - 600°C Measurements below 100°C are possible with reduced stability		00°C are possible with
Analogue output scale (adjustable via optional touch screen module or RS232)	Factory set: 4 mA = 80°C 20 mA = 350°C	Facto 4 mA 20 mA =	= 0°C	Factory set: 4 mA = 50°C 20 mA = 600°C		= 50°C	
Response Time (adjustable up to 5 s via averaging function)	10 ms	10 ms	50 ms	1 ms		ms	
Accuracy of ± 4°C Measurement †		± 3°C or 1%, whichever is greater	± 5°C	± 3°C or 1%, whichever is greater		ichever is greater	
Repeatability †	± 1°C ± 1°C ± 2°C ± (0.2% + 2°C)		o + 2°C)				
Temperature Resolution †	0.5°C	0.5°C	1.5°C	0.5°C		S _C C	
Spectral Response	3.4 μm	n 5 - 7 μm		2.2	μm		
Model No. PCU-	P12.0	XSA0.7	XSB1.0	MA1.0	MA2.0	MA3.5	MB11.0
Focal Spot Diameter (mm)	12	0.7	1	1	2	3.5	11
Focal Distance (mm)	200	40	100	50	100	200	200
Maximum Measurement Distance (mm)	500	100	300	100	200	400	500
Weight (without cable)	85g	200g	85g		190g		85g

GENERAL SPECIFICATIONS (ALL MODELS)

Measurement Specifications	
Emissivity Setting	Adjustable, 0.3 to 1.0, via RS232C or optional touch screen interface
Averaging	Adjustable up to 5 seconds
Target Sighting*	Red LED built-in as standard on all models, shows the position and size of the measurement area. Switchable on/off.

* LED SIGHTING AND ALARMS

Sensor Only

These functions are selectable via RS232C and share a common connection, which is configurable either as an input to switch the LED sighting on/off, or an open drain alarm output, but not both at once.

Sensor with PM030

These functions may be configured via the PM030 interface. Two alarm relay outputs are provided in place of the open drain output.

Environmental Specifications	
Environmental rating	IP67
Operating ambient temperature	0°C to 50°C
Storage temperature	-15°C to 70°C
Operating ambient humidity	30% to 85% RH non condensing

 $^{^{\}dagger}$ Ambient temperature 23 \pm 5°C, emissivity 1.0, averaging time 50 ms \pm Voltage can be 0-1, 0-5, or 0-10 V DC, depending on model (see Model Numbers).

Electrical Specifications	
Outputs	1 analogue output and 1 alarm output
Analogue Output Type	4-20 mA (set by default), 0-20 mA, mV/°C or voltage‡, selectable via optional PM030 touch screen interface
Alarm Output*	1 open drain alarm output, rated 27 V DC, 0.2 A
Digital Communications	RS232C Modbus RTU, non-isolated
Output Cable Connection	Hardwired
Supply Voltage	5 to 27 V DC, 100 mA max

Analogue Outputs (configurable via touch	screen)
Output Type	0 to 1 V DC mV/°C 0 to 20 mA 4 to 20 mA
Effective Minimum Output	30 mV 30 mV 0.2 mA 4.0 mA
Output Accuracy (additional to Measurement Accuracy)	±1.5 mV ±1.5 mV ±0.02 mA ±0.02 mA



PM030 - TOUCH SCREEN INTERFACE FOR PYROCUBE (ALL MODELS)

Optional wall-mounted display, data logging, configuration and alarm unit for PyroCube sensor

Read the temperature

The large, bright backlit temperature display is visible from a distance and turns red in an alarm condition.

Record the temperature history

See a graph of the measured temperature, and log more than a year of data to a single MicroSD Card. The data is stored in a simple text format that can be imported easily into Excel.

• Configure the sensor

All the sensor's configuration settings can be adjusted via the intuitive touch screen interface.

• Trigger temperature alarms

Two alarms are individually configurable as high, low, band or error. The screen turns bright red to signal an alarm condition, and the built-in 24 V, 1 A relay outputs can be connected directly to alarm sounders and beacons.

Accurate measurements, even with reflections of hot objects

Place the sensor outside an oven or furnace and accurately measure the temperature of objects inside by using the Reflected Energy Compensation feature.

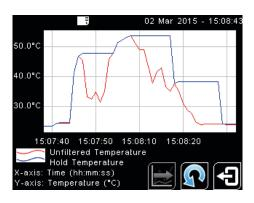
PM030 Specifications			
Inputs	1 x PyroCube sensor (any model)		
Outputs	Retransmitted analogue output from PyroCube sensor, plus 2 relays, rated 24 V DC, 1 A		
Display Format	2.83" (72 mm) resistive touch TFT, 320x240 pixels, backlit		
Touch Screen Display Format	2.83" (72 mm) resistive touch TFT, 320 x 240 pixels, backlit		
Storage	MicroSD Card (optional), max. 32 GB, equal to 16 years of data at the fastest sample rate of 1 per second		
Data Logging Interval	1 second to 1 day (configurable)		
Internal Clock Battery	1 x BR 1225 3V (not included)		
Variables Logged	Instantaneous target temperature, hold temperature, alarm events		
File format	.csv		
Configurable Parameters (Data Logging)	Sample period Number of samples Scheduled start		
Configurable Parameters (Alarm Logging)	Log times when triggered, acknowledged, reset Log data while triggered		

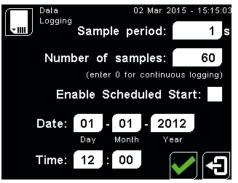
	figurable Parameters
Lang	uages English, Chinese (simplified), Japanese
Temp	perature units °C/°F
Displ	ayed temperature
LED	sighting on/off
Pass	word
Date	& time (for data logging time stamps)
Peak	hold period, decay level
Avera	aging period
Corre	ection (gain/offset)
Emis	sivity setting (with teach function)
Refle	cted energy compensation (with teach function)
Outp	ut type
Outp	ut temperature range
Polar	ity on error
Alarn	n mode, levels, hysteresis

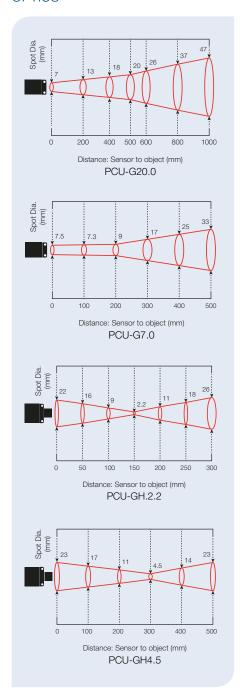
SCREENSHOTS (PM030 interface)

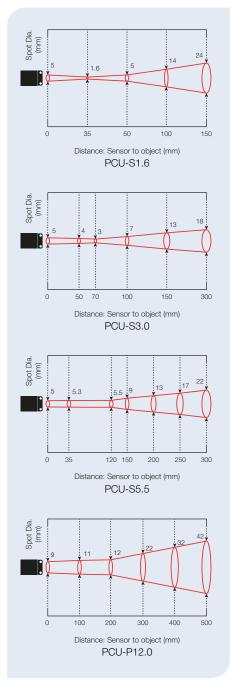


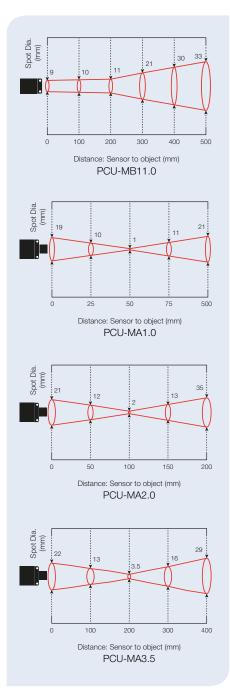


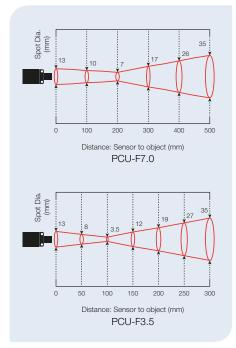


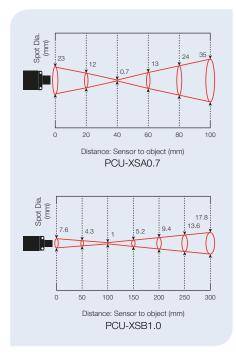




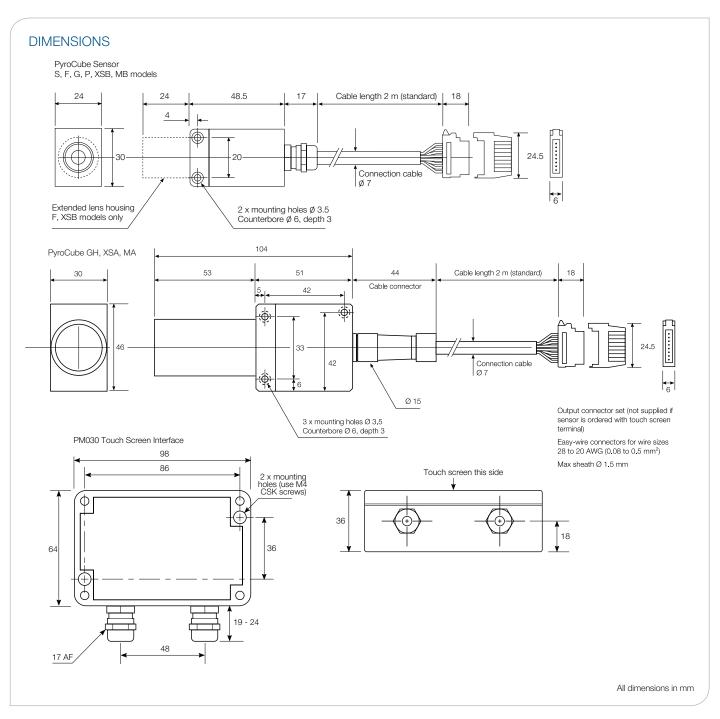


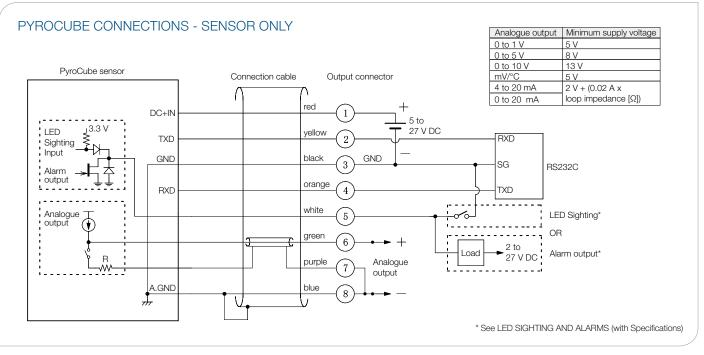


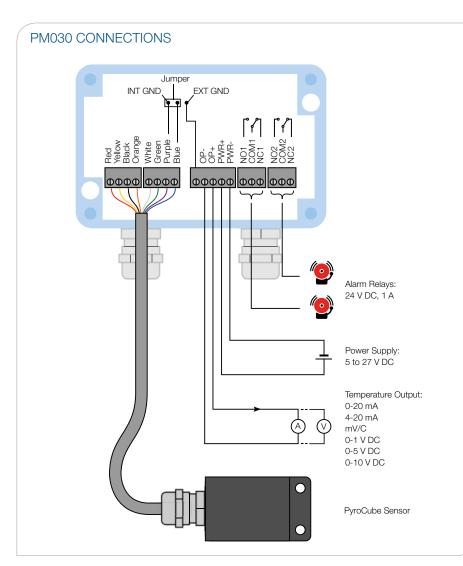




PyroCube accuracy specifications are valid up to the maximum distances shown.







ACCESSORIES

















MODEL NUMBERS







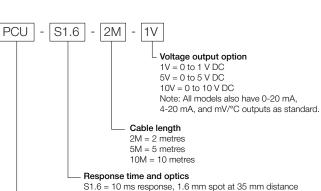


PM030

Series PCU = PyroCube

sensor

Touch screen interface module for PyroCube sensor (any model)



S3.0 = 10 ms response, 3.0 mm spot at 70 mm distance S5.5 = 10 ms response, 5.5 mm spot at 120 mm distance F3.5 = 1 ms response, 3.5 mm spot at 100 mm distance

F7.0 = 1 ms response, 7.0 mm spot at 200 mm distance

Application and Optics

General Purpose

S1.6 = 1.6 mm measured spot diameter at 35 mm distance S3.0 = 3 mm measured spot diameter at 70 mm distance S5.5 = 5.5 mm measured spot diameter at 120 mm distance

F3.5 = 3.5 mm measured spot diameter at 100 mm distance F7.0 = 7 mm measured spot diameter at 200 mm distance

Glass G7.0 = 7 mm measured spot diameter at 180 mm distance

G20.0 = 20 mm measured spot diameter at 500 mm distance GH2.2 = 2.2 mm measured spot diameter at 150 mm distance GH4.5 = 4.5 mm measured spot diameter at 300 mm distance

Thin Film Plastics

P12.0 = 12 mm measured spot diameter at 200 mm distance Very Small Measured Spot

XSAO.7 = 0.7 mm measured spot diameter at 40 mm distance XSB1.0 = 1 mm measured spot diameter at 100 mm distance

MA1.0 = 1 mm measured spot diameter at 50 mm distance MA2.0 = 2 mm measured spot diameter at 100 mm distance MA3.5 = 3.5 mm measured spot diameter at 200 mm distance MB11.0 = 11 mm measured spot diameter at 200 mm distance

